NAD AL SHEBA

FLOOR PLANS

2 - LEVEL TOWNHOUSE

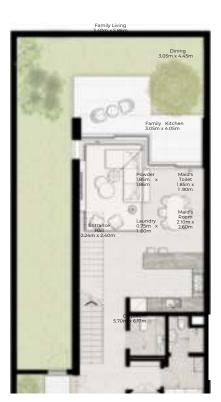
2 - LEVEL TOWNHOUSE



TH-1 - 3-BEDROOM - 6PLEX TH-1 - 3-BEDROOM - 6PLEX - END -3BB(M) TOTAL AREA = 255.49 SQM (2750 SQFT)







GROUND FLOOR



FIRST FLOOR



2 - LEVEL TOWNHOUSE

NAD AL SHEBA

TH-1 - 3-BEDROOM - 6PLEX TH-1 - 3-BEDROOM - 6PLEX - MIDDLE -3BA TOTAL AREA = 258.07 SQM (2778 SQFT)









GROUND FLOOR

FIRST FLOOR



2 - LEVEL TOWNHOUSE



TH-1 - 3-BEDROOM - 6PLEX TH-1 - 3-BEDROOM - 6PLEX - MIDDLE -3BA(M) TOTAL AREA = 258.07 SQM (2778 SQFT)







Master Closet 1.70m x 1.95m Master Ensuite 2.70m x 3.80n

Master Bedroom 3.30m x 4.12m

Family Room 3.20m x 3.97m



FIRST FLOOR



2 - LEVEL TOWNHOUSE

NAD AL SHEBA

TH-1 - 3-BEDROOM - 6PLEX TH-1 - 3-BEDROOM - 6PLEX - MIDDLE -3BA TOTAL AREA = 258.07 SQM (2778 SQFT)









GROUND FLOOR

FIRST FLOOR




2 - LEVEL TOWNHOUSE



Master Bedroom 3.30m x 4.12m

TH-1 - 3-BEDROOM - 6PLEX TH-1 - 3-BEDROOM - 6PLEX - MIDDLE -3BA(M) TOTAL AREA = 258.07 SQM (2778 SQFT)







Family Room 3.20m x 3.97m

GROUND FLOOR





2 - LEVEL TOWNHOUSE



TH-1 - 3-BEDROOM - 6PLEX TH-1 - 3-BEDROOM - 6PLEX - END - 3BB TOTAL AREA = 255.49 SQM (2750 SQFT)







GROUND FLOOR

FIRST FLOOR



3 - LEVEL TOWNHOUSE

3 - LEVEL TOWNHOUSE



TH-3 - 3-BEDROOM - 4PLEX TH-3 - 3-BEDROOM - 4PLEX - END -3BD(M) TOTAL AREA = 309.06 SQM (3327 SQFT)





GROUND FLOOR

FIRST FLOOR

SECOND FLOOR





3 - LEVEL TOWNHOUSE



TH-3 - 3-BEDROOM - 4PLEX TH-3 - 3-BEDROOM - 4PLEX - MIDDLE -3BC TOTAL AREA = 314.17 SQM (3382 SQFT)







3 - LEVEL TOWNHOUSE



TH-3 - 3-BEDROOM - 4PLEX TH-3 - 3-BEDROOM - 4PLEX - MIDDLE -3BC(M) TOTAL AREA = 314.17 SQM (3382 SQFT)







3 - LEVEL TOWNHOUSE



TH-3 - 3-BEDROOM - 4PLEX TH-3 - 3-BEDROOM - 4PLEX - END - 3BD TOTAL AREA = 309.06 SQM (3327 SQFT)





GROUND FLOOR

FIRST FLOOR

SECOND FLOOR





3 - LEVEL TOWNHOUSE



TH-2 - 3-BEDROOM - 6PLEX TH-2 - 3-BEDROOM - 6PLEX - END -3BD(M) TOTAL AREA = 309.06 SQM (3327 SQFT)





GROUND FLOOR

FIRST FLOOR

SECOND FLOOR





3 - LEVEL TOWNHOUSE



TH-2 - 3-BEDROOM - 6PLEX TH-2 - 3-BEDROOM - 6PLEX - MIDDLE -3BC TOTAL AREA = 314.17 SQM (3382 SQFT)





7



3 - LEVEL TOWNHOUSE



TH-2 - 3-BEDROOM - 6PLEX TH-2 - 3-BEDROOM - 6PLEX - MIDDLE -3BC(M) TOTAL AREA = 314.17 SQM (3382 SQFT)









3 - LEVEL TOWNHOUSE



TH-2 - 3-BEDROOM - 6PLEX TH-2 - 3-BEDROOM - 6PLEX - MIDDLE -3BC TOTAL AREA = 314.17 SQM (3382 SQFT)









3 - LEVEL TOWNHOUSE



TH-2 - 3-BEDROOM - 6PLEX TH-2 - 3-BEDROOM - 6PLEX - MIDDLE -3BC(M) TOTAL AREA = 314.17 SQM (3382 SQFT)







3 - LEVEL TOWNHOUSE



TH-2 - 3-BEDROOM - 6PLEX TH-2 - 3-BEDROOM - 6PLEX - END - 3BD TOTAL AREA = 309.06 SQM (3327 SQFT)





GROUND FLOOR

FIRST FLOOR

SECOND FLOOR





4 - BEDROOM VILLA SMALL

4 - BEDROOM VILLA - SMALL



4-BEDROOM VILLA - SMALL 4BR-S TOTAL AREA: 353.64 SQM (3807 SQFT)



GROUND FLOOR

FIRST FLOOR



4 - BEDROOM VILLA - SMALL



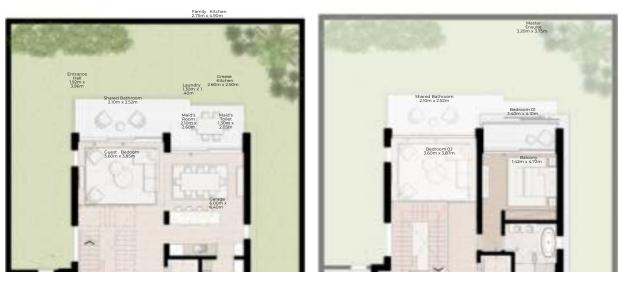
4-BEDROOM VILLA - SMALL 4BR-S(M) TOTAL AREA: 353.64 SQM (3807 SQFT)

> Balcony 1.50m x 4.60m

Family Living 3.90m x 5.30m

Dining 3.60m x 4.60m

Master Bedroom 3.50m x 4.60m



GROUND FLOOR

FIRST FLOOR



4 - BEDROOM VILLA LARGE

4 - BEDROOM VILLA - LARGE



4-BEDROOM VILLA - LARGE 4BR-L TOTAL AREA: 459.89 SQM (4950 SQFT)



GROUND FLOOR

FIRST FLOOR

SECOND FLOOR

Disclaimer: Plans, details and unit orientation included are indicative only and are subject to change by the developer/seller at its sole discretion without notice and/or liability. All images, including features, finishes, furnishings, view and scale are illustrative only. Final areas, orientation, dimensions, layout and materials may differ from those stated.

IIII MERAAS

4 - BEDROOM VILLA - LARGE



4-BEDROOM VILLA - LARGE 4BR-L(M) TOTAL AREA: 459.89 SQM (4950 SQFT)



GROUND FLOOR

FIRST FLOOR

SECOND FLOOR



5 - BEDROOM VILLA MEDIUM

5 - BEDROOM VILLA - MEDIUM



5-BEDROOM VILLA - MEDIUM 5BR-M TOTAL AREA: 500.21 SQM (5384 SQFT)

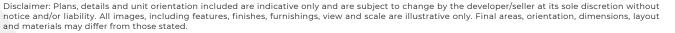


GROUND FLOOR

FIRST FLOOR

SECOND FLOOR







5 - BEDROOM VILLA - MEDIUM



5-BEDROOM VILLA - MEDIUM 5BR-M(M) TOTAL AREA: 500.21 SQM (5384 SQFT)



GROUND FLOOR

FIRST FLOOR

SECOND FLOOR



5 - BEDROOM VILLA LARGE

5 - BEDROOM VILLA - LARGE



5-BEDROOM VILLA - LARGE 5BR-L TOTAL AREA: 543.14 SQM (5846 SQFT)



GROUND FLOOR

FIRST FLOOR

SECOND FLOOR





5 - BEDROOM VILLA - LARGE



5-BEDROOM VILLA - LARGE 5BR-L(M) TOTAL AREA: 543.14 SQM (5846 SQFT)

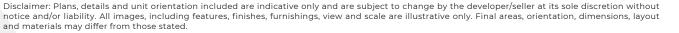


Balcony 1.53m x 4.60m

GROUND FLOOR

FIRST FLOOR

SECOND FLOOR





6 - BEDROOM VILLA MEDIUM

6 - BEDROOM VILLA - MEDIUM



6-BEDROOM VILLA - MEDIUM 6BR-M TOTAL AREA: 607.85 SQM (6543 SQFT)



GROUND FLOOR

FIRST FLOOR

SECOND FLOOR





6 - BEDROOM VILLA - MEDIUM



6-BEDROOM VILLA - MEDIUM 6BR-M(M) TOTAL AREA: 607.85 SQM (6543 SQFT)



GROUND FLOOR

FIRST FLOOR

SECOND FLOOR





6 - BEDROOM VILLA LARGE

6 - BEDROOM VILLA - LARGE



6-BEDROOM VILLA - LARGE 6BR-L TOTAL AREA: 661.94 SQM (7125 SQFT)



GROUND FLOOR

FIRST FLOOR

SECOND FLOOR





6 - BEDROOM VILLA - LARGE



6-BEDROOM VILLA - LARGE 6BR-L(M) TOTAL AREA: 661.94 SQM (7125 SQFT)



GROUND FLOOR

FIRST FLOOR

SECOND FLOOR







